April 2010 - March 2013 Medium-Term Business Plan

"S-Project"

 $Speedy \times Stronger = Satisfaction$



KANEMATSU CORPORATION

The forward-looking statements in this material, including plans, forecasts, and strategies of the Group, reflect judgments that the Company made based on information available at the time the material was prepared and include risks and uncertainties.

Because of changes in the business environment, the emergence of unknown risks, among other factors, actual results could be significantly different from the forward-looking statements.



Our Philosophy

- With a founder's pioneering spirit and entrepreneurial ingenuity, Kanematsu Corporation carries out its operations, makes fair profits, and pursues growth.
- Through its prosperity, Kanematsu Corporation fulfills its corporate social responsibility and enhances its employees' well-being.
- We at Kanematsu Corporation, acting for the organization and under the rules, perform our duties based on our commitment to the Company and on our mutual understanding of each other.

(established in 1967)



Contents

Our Philosophy	 2
Review of Achievements in teamKG120	 4
Operating Results	 5
Financial Position	 8

New Medium-Term Business Plan "S-Project"	 10
Concept	 11
Targets	 12
Performance Plan	 13
Financial Plan (B/S)	 13
Management Initiatives (Main Points)	 15
Bolstering the Revenue Base	 16
Strategies by Segment	 18

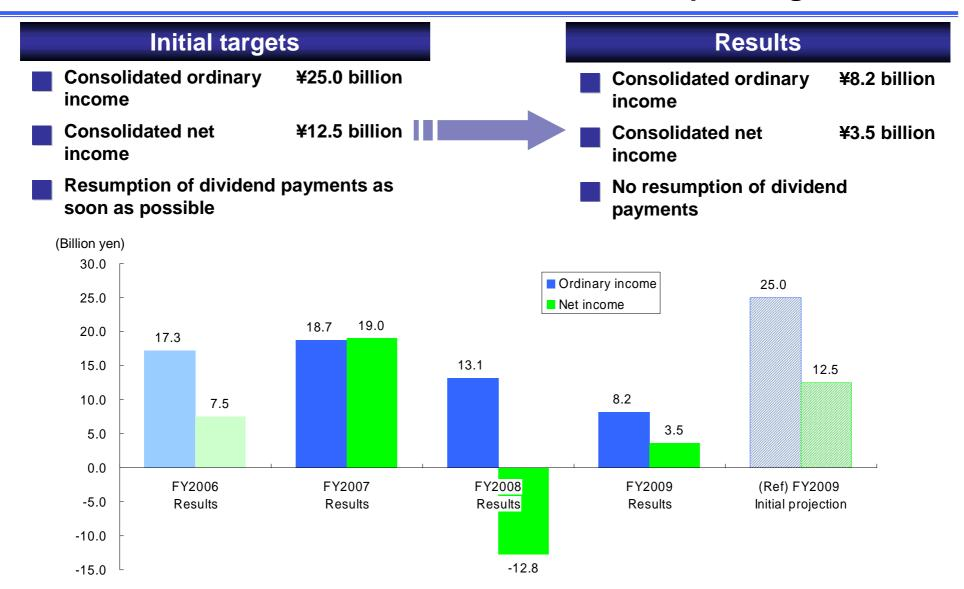


Review of Achievements in teamKG120

- In the fiscal year ended March 2008, the first fiscal year in the medium-term business plan, our results were solid, driven in large part by the economies of Asia, which continued to achieve impressive growth rates. In addition, we posted an extraordinary gain associated with the sale of LNG rights. Consequently, we recorded net income of ¥19.0 billion, substantially exceeding the initial plan.
- In the fiscal year ended March 2009, revenue declined because of the effect of the global economic crisis, and we wrote down the value of real estate and recorded a reversal of deferred tax assets. As a result, we posted a net loss of ¥12.8 billion.
- In the fiscal year ended March 2010, as a result of a recovery in revenue and reductions in management costs, we returned to the black and posted net income of ¥3.5 billion.



Review of Achievements in teamKG120: Operating Results



5



Review of Achievements in teamKG120: Operating Results

		NewKG200	teamKG120			
		FY2006	FY2007	FY2008	FY	2009
(Bill	ion yen)	Results	Results	Results	Results	Initial projection
Net	Sales	1281.3	1,244.0	1,138.8	861.3	1,400.0
Gro Prof	ss Trading fit	103.7	90.3	86.3	74.1	110.0
	Ratio	8.1%	7.3%	7.6%	8.6%	7.9%
Ope Inco	erating ome	21.7	22.6	19.0	12.2	30.0
	Ratio	1.7%	1.8%	1.7%	1.4%	2.1%
Ord Inco	inary ome	17.3	18.7	13.1	8.2	25.0
	Ratio	1.3%	1.5%	1.2%	1.0%	1.8%
Net	income	7.5	19.0	-12.8	3.5	12.5

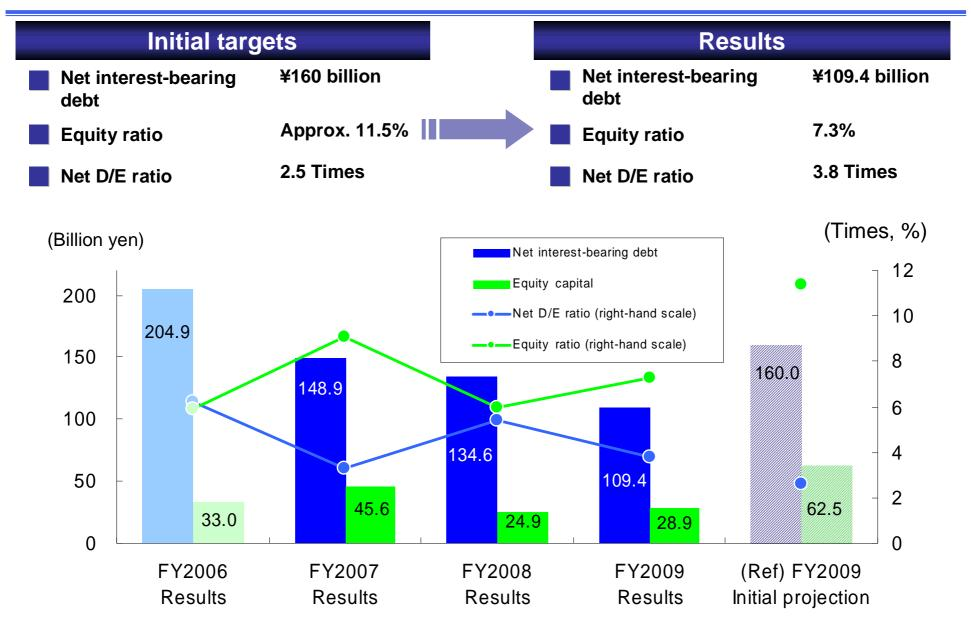


Review of Achievements in teamKG120: Operating Results (by Segment)

		NewKG200		teamK	(G120	
(Bi	llion yen)	FY2006	FY2007	FY2008	FY	2009
		Results	Results	Results	Results	Initial projection
Ne	t Sales (external sales)	1,281.3	1,244.0	1,138.8	861.3	1,400.0
	Electronics & IT	357.9	356.1	276.6	232.7	390.0
	Foods & Foodstuff	274.2	283.6	321.6	264.2	300.0
	Iron & Steel/ Machinery & Plant	247.1	251.9	226.3	149.2	285.0
	Environment & Materials	308.3	316.4	284.7	198.1	377.0
	Others	93.8	36.1	29.4	17.0	48.0
Ор	erating Income	21.7	22.6	19.0	12.2	30.0
	Electronics & IT	7.9	8.1	6.9	5.4	10.3
	Foods & Foodstuff	1.8	4.3	3.9	3.6	4.5
	Iron & Steel/ Machinery & Plant	7.4	7.5	7.0	1.5	10.5
	Environment & Materials	2.9	1.7	2.1	0.9	3.3
	Others	1.0	0.4	-1.6	0.3	1.4
	Consolidated adjustment	0.7	0.6	0.7	0.4	_



Review of Achievements in teamKG120: Financial Position





Review of Achievements in teamKG120: Financial Position

		NewKG200		teamK	G120		
(Bi	illion yen)	FY2006	FY2007	FY2007 FY2008		FY2009	
		Results	Results	Results	Results	Initial projection	
To	tal Assets	563.2	503.5	414.9	398.6	550.0	
Equ	uity Capital	33.0	45.6	24.9	28.9	62.5	
	Equity Ratio (%)	5.9%	9.1%	6.0%	7.3%	11.4%	
Gro Del	oss Interest-Bearing ot	270.7	223.7	213.6	193.1	200.0	
	Gross D/E Ratio (Times)	8.2	4.9	8.6	6.7	3.2	
Net Del	: Interest-Bearing ot	204.9	148.9	134.6	109.4	160.0	
	Net D/E Ratio (Times)	6.2	3.3	5.4	3.8	2.6	



New Medium-Term Business Plan

"S-Project"

Speedy × Stronger = Satisfaction

Speedy – With speed

Stronger – Building a stronger base

Satisfaction - Satisfying all stakeholders

Concept

Vision

With the global economy experiencing radical change, we will grow as "Value Creator" and we will contribute to society.

Basic concept

- We will continue to refine our business focus and will bolster our revenue base by taking advantage of business opportunities in Japan and abroad.
- We will enhance efficiency and soundness and consolidate our business base.
- We will strengthen our relations with our business partners and will pursue business creation together.

Targets

Target operating results (FY2012)

- Consolidated gross trading profit ¥80 billion
- Consolidated operating income ¥19 billion

Financial targets (FY2012)

- Equity ratio
 More than 10%
- Net D/E ratio Approximately 2.0

Aiming to resume dividend payment as soon as possible



Performance Plan

	teamKG120	"S-Project"		
	FY2009	FY2010	FY2011	FY2012
(Billion yen)	Results	Plan	Plan	Plan
Net Sales	861.3	850.0	950.0	1,050.0
Gross Trading Profit	74.1	75.0	77.5	80.08
SG&A Expenses	61.9	60.0	60.5	61.0
Operating Income	12.2	15.0	17.0	19.0
Ordinary Income	8.2	10.0	12.0	14.0
Net Income	3.5	4.5	5.5	6.5



Financial Plan (B/S)

	teamKG120		"S-Project"	
(Billion yen)	FY2009	FY2010	FY2011	FY2012
	Results	Plan	Plan	Plan
Total Assets	398.6	400.0	404.0	410.0
Equity Capital	28.9	33.0	38.5	45.0
Equity Ratio	7.3%	8.3%	9.5%	More than 10%
Gross Interest- Bearing Debt	193.1	185.0	177.0	169.0
Gross D/E Ratio (Times)	6.7	5.6	4.6	3.8
Cash and Bank Deposits	83.7	85.0	85.0	85.0
Net Interest-Bearing Debt	109.4	100.0	92.0	84.0
Net D/E Ratio (Times)	3.8	3.0	2.4	Approximately 2.0



Management Initiatives (Main Points)

Strengthening the revenue base

- Continuing to refine our business focus
- Promoting growth strategies

Bolstering the business base

- Improving our financial position
- Promoting efficient management
- Enhancing and deepening our consolidated management system
- Cultivating human resources for global operations

Bolstering the Revenue Base

Strategically restructuring the business portfolio

We will allocate management resources primarily to businesses expected to grow in four categories: ICT and electronics, food, the environment, and iron & steel and plants.

- Increase revenues in the ICT and electronics businesses.
 - → Expand the base of the solutions business; step up our efforts in China and Asia.
- Expand the operating base and bolster profitability in the food field.
 - → Expand sales channels and bolster the system for supplying food as a resource in China and Asia.
- Expand the operating base and launch new businesses in the environmental sector, including the solar battery business.
 - → Focus on photovoltaic power and battery businesses and enter the electric vehicle business.
- Expand the revenue base in the iron & steel and plant field.
 - → Step up our efforts in the automotive business in Asia.



Bolstering Operating Foundations

Improving the financial position

Reduce net interest-bearing debt and change the asset portfolio.

Pursuing management efficiency

Review the cost structure and streamline the back-office sections.

Enhancing and deepening the consolidated management system

Introduce a new business management system, develop internal control, and enhance compliance.

Cultivating human resources for global operations

Cultivate human resources for consolidated management and increase the number of employees working overseas.



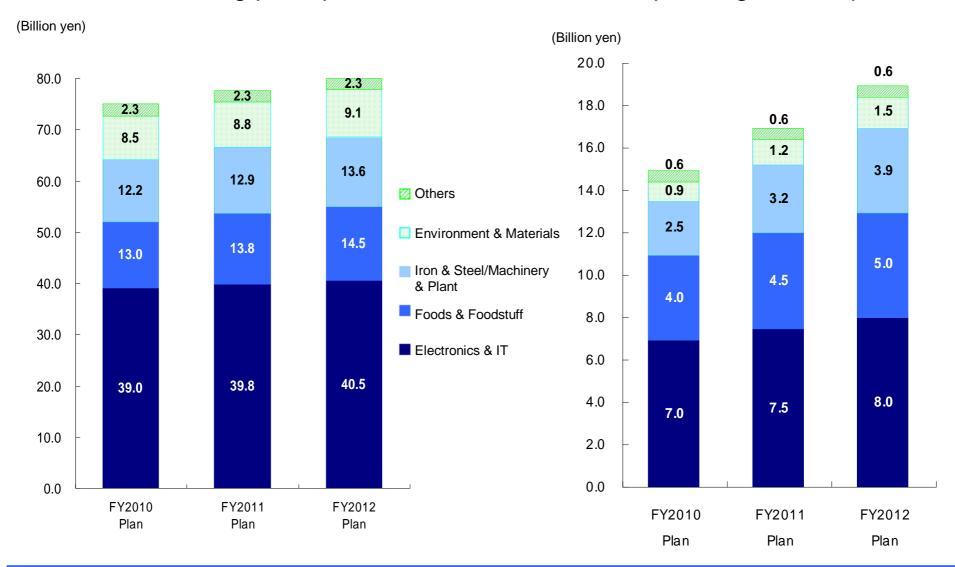
Strategies by Segment



Plans by Segment

Gross trading profit plan

Operating income plan



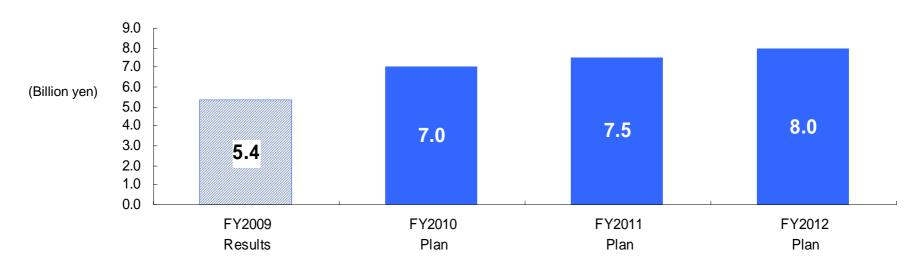


Plans by Segment

		teamKG120		"S-Project"	
(Billion	n yen)	FY2009 Results	FY2010 Plan	FY2011 Plan	FY2012 Plan
Net Sa	les	861.3	850.0	950.0	1,050.0
	Electronics & IT	232.7	230.0	245.0	260.0
	Foods & Foodstuff	264.2	270.0	300.0	330.0
	Iron & Steel/ Machinery & Plant	149.2	145.0	165.0	185.0
	Environment & Materials	198.1	190.0	225.0	260.0
	Others	17.0	15.0	15.0	15.0
Operat	ting Income	12.2	15.0	17.0	19.0
	Electronics & IT	5.4	7.0	7.5	8.0
	Foods & Foodstuff	3.6	4.0	4.5	5.0
	Iron & Steel/ Machinery & Plant	1.5	2.5	3.2	3.9
	Environment & Materials	0.9	0.9	1.2	1.5
	Others	0.3	0.6	0.6	0.6
	Consolidated adjustment	0.4	_	_	_



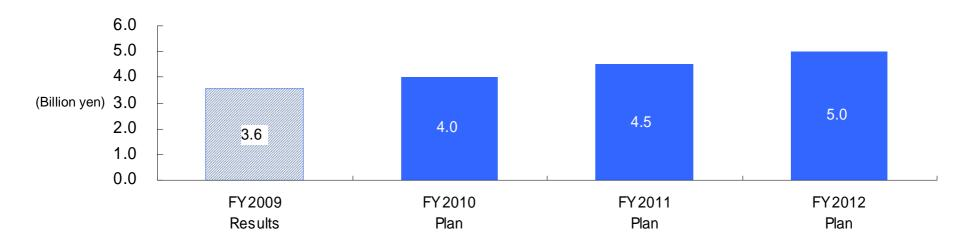
Strategies by Segment: Electronics & IT



Focus	Specific strategies		
ICT Solutions	- Enhancing functions in response to the diversification of customers' needs, thereby strengthening the revenue base		
Mechanized parts	- Expanding core businesses in Europe and the United States horizontally to China and Asian markets		
Electronic parts	- Developing new operations through development support		



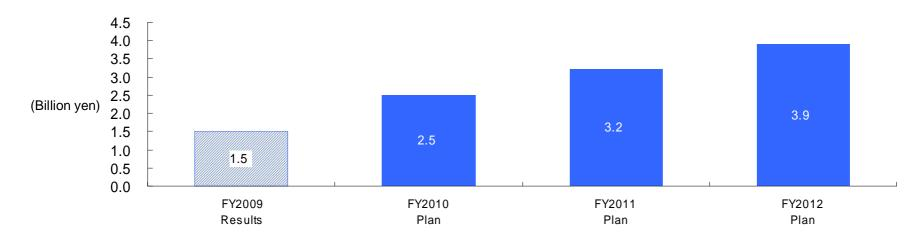
Strategies by Segment: Foods & Foodstuff



Focus	Specific strategies		
Overseas transactions	 Expanding the workforce and building sales systems in China and Asia Expanding third-country trade in food and feed materials 		
Non-genetically modified food materials (soybeans and corn)	 Bolstering the supply system in cooperation with suppliers Expanding sales in Japan and overseas markets (Asia and Europe) 		



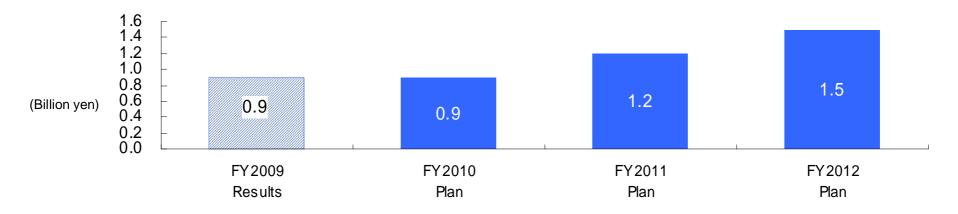
Strategies by Segment: Iron & Steel/Machinery & Plant



Focus	Specific strategies
Sophisticated materials	 Expanding transactions in the energy and automotive sectors Selling electric vehicle parts
Automotive parts	 Expanding exports of auto parts to markets in Asia, especially to China Creating new trade rights by helping Japanese auto manufacturers enter overseas markets



Strategies by Segment: Environment & Materials



Focus	Specific strategies
Photovoltaic power generation	Expanding sales of conductive adhesives overseasImporting and selling thin film solar cells
Electric vehicles (EV)	 Establishing a system for expanding sales of negative- electrode materials for lithium batteries Building EV charging infrastructure systems
Environment-related materials, new technology development	 Commercializing VOC recovery technology Developing new materials for tires Expanding transactions in heat shield paint overseas